Development of Human Dentition

... with dental and orthodontic considerations

Prenatal



4 months in utero



6 months in utero

- 1. Anomalies in primary tooth
- C. Proportion
- B. Size
- D. Shape 2. Amelogenesis Impfecta of primary dentition
- 3. Enamel Hypoplasia
- 4. Cleft palate/lip development
- 5. Tetracycline Staining of primary teeth

Infancy



Birth



8-12 months




9-15 months



- 1. Enamel Hypoplasia of permanent dentition
- 2. Agensis of selected permanent teeth
- 3. Tetracycline staining to permanent teeth
- 4. Anomalies on permanent tooth
 - C. Proportion
- B. Size
- D. Shape

Early Childhood



18-30 months

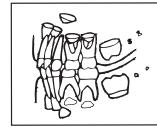
2-3

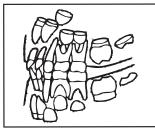
years

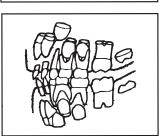
years

years

years







- 1. Trauma to the primary dentition may cause complications to the permanent teeth A. Enamel defects B. Ankylosis
- 2. Untreated decay of primary dentition may cause complications to the permanent dentition A. Enamel hypoplasia B. Space loss
- 3. Tetracycline staining to permanent teeth
- 4. Impaction of first permanent molars

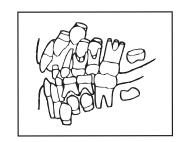
Childhood

(First twelve permanent teeth erupt)

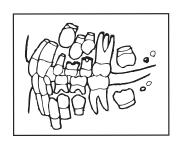
6-7

years

years



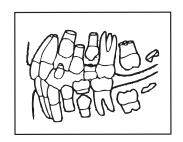
7-8 **years**



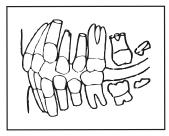
- 1. Untreated decay of primary dentition may cause complications to the permanent dentition A. Enamel hypoplasia B. Space loss
- 2. TIME FOR INTERCEPTIVE AND PHASE 1 ORTHODONTICS

Late Childhood

(Next twelve permanent teeth erupt)



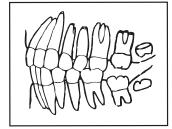
vears



11-12 years

10-11

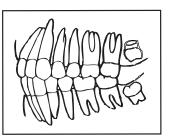
vears



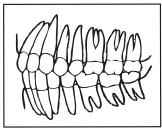
- 1. After age 8yrs, tetracycline antibiotics is not
- 2. Trauma to the permanent dentition may cause complications such as:
- A. Ankylosis C. Altered occlusion
- B. Necrosis D. Reinforce sports mouthguard
- 3. IN BETWEEN PHASE 1 AND PHASE 2 ORTHODONTICS
- 4. TIME FOR COMPREHENSIVE ORTHODONTICS

Adolescence & Adulthood

(Four twelve year molars erupt)



12-15 years



21 years

- 1. Trauma to the permanent dentition may cause complications such as:
- A. Ankylosis B. Necrosis
- C. Altered occlusion
- D. Reinforce sports mouthquard
- 2. Piercinas
- A. Source of infections B. Tooth fractures
- 3. TIME FOR COMPREHENSIVE, PHASE 2, AND LIMITED ORTHODONTICS
- 4. INVISALIGN
- 5. Third Molars (Wisdom Teeth) typically evaluated



"Get A Great Smile For Life."

DANIEL J. GROB, D.D.S., M.S. **Board Certified Orthodontist**

www. ValleyOrthodontic.com

"Development of Human Dentition" chart is the copyright of the **American Dental Association** Used with permission.